

# RFH515-1004301

RFH5xx

RFID





#### Ordering information

Туре	Part no.
RFH515-1004301	6072842

Other models and accessories → www.sick.com/RFH5xx



#### Detailed technical data

#### **Features**

Version	Short Range
Product category	RFID read/write device with integrated antenna
Radio approval	Global (For country-specific approvals or conditions which are to be observed when operating the device, see Technical Information RFH5xx Regulatory Compliance (part no. 8025651). A printed version of the document is included with the device.)
Frequency band	HF (13.56 MHz)
Carrier frequency	13.553 MHz 13.567 MHz
Output power	200 mW
RFID standard	ISO/IEC 15693
Connection type	IO-Link
Read range	≤ 80 mm <sup>1)</sup>
Antenna	Integrated
Air interface data transmission rate	26 kbit/s

<sup>1)</sup> With RFID ISO card transponder in plane parallel alignment to read/write device antenna; depending on dimensions and quality of transponder.

#### Mechanics/electronics

Connection type	1 x M12, 4-pin male connector
Supply voltage	11 V DC 32 V DC
Power consumption	≤ 1.8 W
Housing	Brass (chromium-plated) PBTP (blue)
Enclosure rating	IP68
Protection class	II
Weight	108 g, incl. bracket
Dimensions (L x W x H)	40 mm x 40 mm x 67 mm

 $<sup>^{1)}</sup>$  Continuous operation at ambient operating temperature +25 °C, 322 years at +40 °C, 41 years +80 °C.

Design	Cubical (C44)
MTBF	> 756 years <sup>1)</sup>

 $<sup>^{1)}</sup>$  Continuous operation at ambient operating temperature +25 °C, 322 years at +40 °C, 41 years +80 °C.

#### Interfaces

IO-Link	<b>√</b> , IO-Link V1.1
Remark	Process data length: IN (input), 32 bytes; OUT (output), 32 bytes
Function	Process data, parameterization, diagnosis Host
Data transmission rate	COM3 (230,4 kBaud)
Digital outputs	1 (Q <sub>2</sub> , Switching, PNP, in IO-Link mode) 2 (Q <sub>1</sub> , Q <sub>2</sub> , Switching, PNP, in SIO mode)
Optical indicators	4 LEDs, multi-color (Process feedback)
Configuration software	PLC software SOPAS ET <sup>1)</sup>

 $<sup>^{1)}</sup>$  In combination with SiLink2 Master or SIG200.

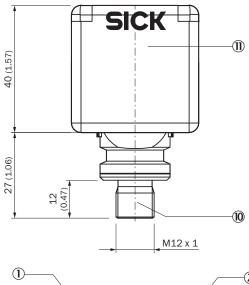
#### Ambient data

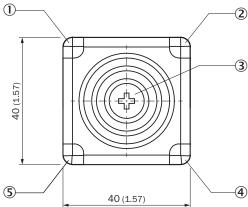
Electromagnetic compatibility (EMC)	EN 301489-3 V1.6.1 (2013)
Vibration resistance	IEC 60068-2-6:2007-12 (10 Hz to 55 Hz / 1 min / 5 min)
Shock resistance	IEC 60068-2-27:2008-02 (30 gn / 11 ms / half-sine)
Ambient operating temperature	-25 °C +80 °C
Storage temperature	-25 °C +80 °C
Permissible relative humidity	0% 95%, non-condensing

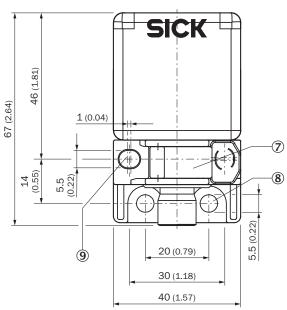
#### Classifications

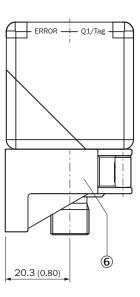
ECI@ss 5.0	27280401
ECI@ss 5.1.4	27280401
ECI@ss 6.0	27280401
ECI@ss 6.2	27280401
ECI@ss 7.0	27280401
ECI@ss 8.0	27280401
ECI@ss 8.1	27280401
ECI@ss 9.0	27280401
ECI@ss 10.0	27280401
ECI@ss 11.0	27280401
ECI@ss 12.0	27280401
ETIM 6.0	EC002998
ETIM 7.0	EC002998
ETIM 8.0	EC002998
UNSPSC 16.0901	52161523

#### Dimensional drawing (Dimensions in mm (inch))





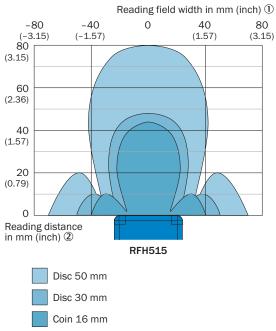




- ① LED ERROR, display color red
- ② POWER LED, display color green
- 3 Cap with integrated antenna
- 4 LED Q2 / BUSY, display color yellow

- ⑤ LED Q1 / TAG, display color yellow
- ⑤ Terminal bracket
- $\ensuremath{{\mbox{\Large\sc O}}}$  Bracket for locking the device in the clamping bracket
- 2 x round hole for mounting
- 2 x slot for alternative mounting In this view, right slot with 90° rotated orientation covered by closed bracket.
- (10) IO-Link connection (male connector, M12, 4-pin, A-coded)
- field for product identification data

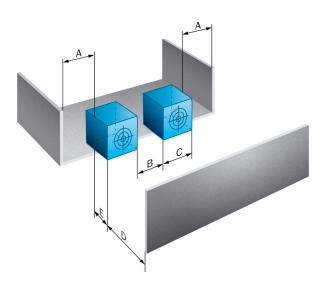
#### Reading field diagram



- ① Reading field width in mm (inch)
- ② Reading distance in mm (inch)

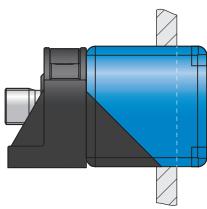
#### Assembly note

#### Parallel mounting

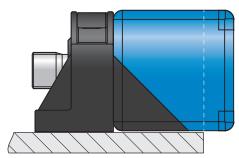


RFIL

Distances required to prevent mutual interference with parallel mounting of several devices as well as from the environment. RFH515 (in metal)



Recommended overrun of the active head when mounting the device in metal: about 10 mm (non-flush installation) RFH515 (on metal)




Recommended overrun of the active head when mounting the device on metal: about 10 mm

Distance	RFH515-1004301
A	40 mm
В	80 mm
С	40 mm
D	240 mm
E	10 mm

### **Application**

#### RFH515



Optimal alignment of the transponders for a reliable read and write process 1 Cap with integrated antenna

#### Recommended accessories

Other models and accessories → www.sick.com/RFH5xx

	Brief description	Туре	Part no.
Connection m	nodules		
	IO-Link V1.1 Class A port, USB2.0 port, optional external power supply 24V $/$ 1A	IOLA2US-01101 (SiLink2 Master)	1061790
Plug connecto	ors and cables		
10 10	Head A: female connector, M12, 4-pin, straight, A-coded Head B: male connector, M12, 4-pin, straight, A-coded Cable: Sensor/actuator cable, PUR, halogen-free, unshielded, 0.6 m	YF2A14- C60UB3M2A14	2095999
	<ul> <li>Carrier frequency: 13.56 MHz</li> <li>Special features: On Metal</li> <li>IC capacity: 896 Bit (28 x 4 Byte)</li> <li>Dimensions (L x W x H): 12.5 mm x 25 mm x 5 mm</li> </ul>	HF Transponder, rectangular, on-metal	6039051

	Brief description	Туре	Part no.		
Sensor Integra	Sensor Integration Gateway				
	<ul> <li>Further functions: Web server integrated, USB connection for easy configuration of the SIG200 Sensor Integration Gateway with SOPAS ET, the engineering tool from SICK, logic editor is available for easy configuration of logic functions</li> <li>Connection CONFIG: 1 x M8, 4-pin female connector, USB 2.0 (USB-A)</li> <li>Logic editor: yes</li> <li>Communication interface: IO-Link, USB, Ethernet, PROFINET, REST API</li> <li>Product category: IO-Link Master</li> </ul>	SIG200-0A0412200	1089794		

#### Recommended services

Additional services → www.sick.com/RFH5xx

<u> </u>		
	Туре	Part no.
Commissioning		
<ul> <li>Product area: RFID</li> <li>Range of services: Inspection of connection, alignment, optimization of parameters of the RFU/RFH as well as tests, Setup of previously defined functions of reading configuration, data processing and network, interfaces and inputs and outputs</li> <li>Travel expenses: The prices do not include travel costs such as hotel, flight, travel time and expenses.</li> <li>Duration: Additional work will be invoiced separately</li> </ul>	Commissioning RFU/RFH	1610018
Product, system, and software training		
<ul> <li>Range of services: The training contents are geared toward the RFID read/write devices,</li> <li>Training format and location can be worked out in collaboration with SICK, SICK offers training courses for numerous target groups ranging from basic to expert levels</li> </ul>	RFH/RFU training	1612233
Maintenance		
<ul> <li>Product area: RFID</li> <li>Range of services: Inspection, analysis and restoring of defined functions, Checking and adjustment of reading configuration, data processing, network, interfaces and inputs and outputs as well as operating data</li> <li>Duration: Additional work will be invoiced separately</li> <li>Travel expenses: The prices do not include travel costs such as hotel, flight, travel time and expenses.</li> </ul>	Maintenance RFU/RFH	1611424
Warranty extensions		
<ul> <li>Product area: Identification solutions, machine vision, Distance sensors, Detection and ranging solutions</li> <li>Range of services: The services correspond to the scope of the statutory manufacturer warranty (SICK general terms and conditions of purchase)</li> <li>Duration: Five-year warranty from delivery date.</li> </ul>	Extended warranty for a total of five years from delivery date	1680671

## SICK AT A GLANCE

SICK is one of the leading manufacturers of intelligent sensors and sensor solutions for industrial applications. A unique range of products and services creates the perfect basis for controlling processes securely and efficiently, protecting individuals from accidents and preventing damage to the environment.

We have extensive experience in a wide range of industries and understand their processes and requirements. With intelligent sensors, we can deliver exactly what our customers need. In application centers in Europe, Asia and North America, system solutions are tested and optimized in accordance with customer specifications. All this makes us a reliable supplier and development partner.

Comprehensive services complete our offering: SICK LifeTime Services provide support throughout the machine life cycle and ensure safety and productivity.

For us, that is "Sensor Intelligence."

# **WORLDWIDE PRESENCE:**

Contacts and other locations -www.sick.com

